

No. 1 Union Station, Los Angeles, CA Robert Cameron, Photographer Photo taken 1976 Neg. at 235 Montgomery Street, San Francisco Bird's-eye view looking north northeast



Union Station, Los Angeles, CA Mason Dooley, Photographer Photo taken January, 1978 NOV 13 1980 Neg. located at Room 655 City Hall, Los Angeles Bird's-eye view looking eas 27 AUG 1979

No. 2




N 3 1981 No. 3

Union Station, Los Angeles, CA Rey Hernandez, Photographer Photo taken January, 1978

Neg. located at Room 655 City Hall, Los Angeles 27 AUG 1979 West facade - looking southeast



Union Station, Los Angeles, CA Rey Hernandez, Photographer Photo taken January, 1978 27 AUG 1979 Neg. located at Room 655 City Hall, Los Angeles West facade - looking northeast




No. 5 Union Station, Los Angeles, CA Rey Hernandez, Photographer Photo taken January, 1978 Neq. located at Room 655 City Hall, Los Angeles View of tower - looking north, 7 AUG 1979




No. 6 Union Station, Los Angeles, CA Rey Hernandez, Photographer Photo taken January, 1978 Neg. located at Room 655 City Hall, Los Angeles Typical window - north hall



No. 7 Union Station, Los Angeles, CA Rey Hernandez, Photographer Photo taken January, 1978 Neg. located at Room 655 City Hall, Los Angeles Main entrance - looking east 27 AUG 197



No. 8 Union Station, Los Angeles, CA Rey Hernandez, Photographer Photo taken January, 1978 Neg. located at Room 655 City Hall, Los Angeles Entrance to lower parking - 1 looking south



No. 9 Union Station, Los Angeles, CA Rey Hernandez, Photographer Photo taken January, 1978 Neg. located at Room 655 NOV | 3 1980 City Hall, Los Angeles Typical wall tile pattern



NOV 3 1980 No. 10 Union Station, Los Angeles, CA Rey Hernandez, Photographer Photo taken January, 1978 Neg. located at Room 655 City Hall, Los Angeles East Hall (main waiting room) looking west



No. 11 Union Station, Los Angeles, CA. Rey Hernandez, Photographer Photo taken January 1978 Neg. located at Room 655 Main south arcade - looking north



No. 12 Union Station, Los Angeles, CA Rey Hernandez, Photographer Photo taken, January, 1978 NOV 1 3 198 Neg. located at Room 655 City Hall - Los Angeles South patio - looking west \$7 AUG 1979



No. 13 Union Station, Los Angeles, CA. Ray Hernandez, Photographer Photo taken, January, 1978 Neg. located at Room 655 City Hall, Los Angeles 27 AUG 1979 South end of south arcade looking north



Jes Angeles Union passenger Terminal for argeles ca. D.D.E. Lile Pg 262



Jos angeles co. Jos angeles co. D.O.E. File

P4 23 NOV 13 982



for angeler co. [ile

Pg 23 NOV 1 3 1980



Jos angles Union Passenger Terminal .O.E. file For angles Co.

Pg 23



LOS ANGELES UNION PASSENGER TERMINAL 800 N. Alameda Street Los Angeles County Los Angeles, California Photo by James Arbuckle, July 24, 1980 Negative at State Office of Historic Preserv.

P.O. Box 2390, Sacramento, CA 95811

Photo Set II: 1 of 18

NOV | 3 | 980

View east at north arcade through archway to parking area; baggage handling and railway mail facilities in distance.

St. P3-1-30



LOS ANGELES UNION PASSENGER TERMINAL
800 N. Alameda Street Los Angeles County
Los Angeles, California
Photo by James Arbuckle July 24, 1980
Negative at State Office of Hist. Preservation
P. O. Box 2390, Sacramento, CA 95811
Photo Set II: 2 of 18

View north from parking area behind north arcade showing ramp to upper level of baggage handling & railway mail facilities. Post Office in distance.



LOS ANGELES UNION PASSENGER TERMINAL 800 N. Alameda Street Los Angeles County NOV 1 3 1980 Los Angeles, California July 24, 1980 Photo by James Arbuckle Negative at State Office of Hist. Preservation P. O. Box 2390, Sacramento, CA 95811 Photo Set II: 3 of 18

SEP 3 - "0

View northeast from parking area behind north arcade showing baggage handling and railway mail facilities.



## LOS ANGELES UNION PASSENGER TERMINAL 800 N. Alameda Street Los Angeles County Los Angeles, California

Photo by James Arbuckle July 24, 1980

Negative at State Office of Hist. Preservation

P. O. Box 2390, Sacramento, CA 95811

Photo Set II: 4 of 18

View north from parking area behind north arcade showing baggage handling facility.



LOS ANGELES UNION PASSENGER TERMINAL 800 N. Alameda Street Los Angeles Co. Los Angeles, California Photo by James Arbuckle July 24, 1980 Negative at State Office of Hist. Preservation P. O. Box 2390, Sacramento, CA 95811 Photo Set II: 5 of 18

SEP 3- 1980

View looking east showing interior of pedestrian subway to tracks.



LOS ANGELES UNION PASSENGER TERMINAL
800 N. Alameda Street Los Angeles County
Los Angeles, California
Photo by James Arbuckle July 24, 1980

Photo by James Arbuckle July 24, 1980

Negative at State Office of Hist. Preservation

P.O. Box 2390, Sacramento, CA 95811

Photo Set II: 6 of 18

View looking south from pedestrian subway showing ramp leading to tracks 7 and  $8\, \bullet$ 



LOS ANGELES UNION PASSENGER TERMINAL
800 N. Alameda Street Los Angeles County
Los Angeles, California
Photo by James Arbuckle July 24, 1980
Negative at State Office of Hist. Preservation

P. O. Box 2390. Sacramento. CA 95811

View looking south from platform showing ramp to pedestrian subway for access to

Photo Set II: 7 of 18

waiting room.



LOS ANGELES UNION PASSENGER TERMINAL 800 N. Alameda Street Los Angeles County Los Angeles, California

Photo by James Arbuckle July 24, 1980

Negative at State Office of Hist. Preservation
P. 0. Box 2390, Sacramento, CA 95811

Photo Set II: 8 of 18

NOV 1 3 1980

View looking south from platform showing stub-end tracks and parapet atop retaining wall in distance.



800 N. Alameda Street Los Angeles County
Los Angeles, California
Photo by James Arbuckle July 24. 1980

LOS ANGELES UNION PASSENGER TERMINAL

Negative at State Office of Hist. Preservation P. O. Box 2390, Sacramento, CA 95811
Photo Set II: 9 of 18 NOV | 3 1980

View looking north from platform showing butterfly sheds.



## LOS ANGRIES UNION PASSENGER TERMINAL 800 N. Alameda Street Los Angeles County Los Angeles, California Photo by Aaron Gallup February 28, 1980 Negative at State Office of Hist. Preservation P. O. Box 2390, Sacramento, CA 95811

Photo Set II: 10 of 18 NOV 13 1980

View looking east showing south retaining wall.

Tracks are located on upper level. Two light colored bays at left are part of 1950's

Railway Express addition.



LOS ANGELES UNION PASSENGER TERMINAT. 800 N. Alameda Street Los Angeles County Los Angeles, California Photo by Aaron Gallup February 28, 1980 Negative at State Office of Hist. Preservation P. O. Box 2390, Sacramento, CA 95811 Photo Set II: 11 of 18

View north showing 1950's Railway Express addition.

SEP 3- ...y



LOS ANGELES UNION PASSENGER TERMINAL 800 N. Alameda Street Los Angeles County Los Angeles, California Photo & negative: Union Station (AT&SF RR)

800 N. Alameda Street, Los Angeles, CA

Photo Set II: 12 of 18 1979 NAV 3 1980 View south showing relationship of main terminal building to service facilities. Mail, baggage and express building on left.



LOS ANGELES UNION PASSENGER TERMINAL 800 N. Alameda Street, Los Angeles County Los Angeles, California

Photo & negative: Union Station (AT&SF RR) 800 N. Alameda Street, Los Angeles, CA 1979

Photo Set II: 13 of 18

View south showing ramp to express facilities on upper level at south end of complex.



View west showing upper level of Railway Express addition.



IOS ANGELES UNION PASSENGER TERMINAL 800 N. Alameda Street Los Angeles County Los Angeles, California Photo & negative: Union Station (AT&SF RR)

800 N. Alameda Street, Los Angeles, CA

Photo Set II: 15 of 18 SEP 3 - 1978 90

View north showing Railway Express office and shipping facilities on right (upper or track level). Railway Express addition shows at left.



LOS ANGELÈS UNION PASSENGER TERMINAL 800 N. Alameda Street Los Angeles County Los Angeles, California Photo & Negative: Union Station (AT&SF RR) 800 N. Alameda Street, Los Angeles, CA Photo Set II: 16 of 18 1979

SEP 3 - 1880

View east on upper (track) level showing Railway Express offices, stub-end tracks with butterfly sheds, and parapet atop retaining wall.



View looking west showing stub-end tracks, bumpers, and butterfly sheds. Railway Express office in background.

800 N. Alameda Street, Los Angeles, CA

LOS ANGELES UNION PASSENGER TERMINAL

Los Angeles, California



800 N. Alameda Street, Los Angeles, CA

Photo Set II: 18 of 18

View looking east from main terminal building showing pedestrian subway to tracks.

1979