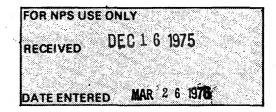


Form No. 10-301a (Pev. 10-7.)

> UNITED STATES DEPARTMENT OF THE INTERIOR NATIONAL PARK SERVICE

NATIONAL REGISTER OF HISTORIC PLACES PROPERTY PHOTOGRAPH FORM



SEE INSTRUCTIONS IN HOW TO COMPLETE NATIONAL REGISTER FORMS TYPE ALL ENTRIES ENCLOSE WITH PHOTOGRAPH______ NAME

1

Cream	Hi11	Agricultural	Schoo
of com		mga actua cua ua	001100

AND/OR COMMON

Cream Hill Farm

2 LOCATION

HISTORIC

CITY, TOWN	Cornwall	COUNTY Litchfield	STATE CT	
3 PHOTO RE	FERENCE	· · · ·		بويريسي والبيب
PHOTO CREDIT	Donna Clouette	DATE OF PHOTO	1975	
NEGATIVE FILED AT	Connecticut Historical Co	mmission		

Hartford, CT

4 IDENTIFICATION

DESCRIBE VIEW, DIRECTION, ETC. IF DISTRICT, GIVE BUILDING NAME & STREET

PHOTO NO.

Infe

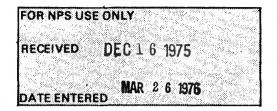
South facade, showing dwelling, porch, wing and tower, view north



Form No. 10-301a (Pev. 10-7)+)

> UNITED STATES DEPARTMENT OF THE INTERIOR NATIONAL PARK SERVICE

NATIONAL REGISTER OF HISTORIC PLACES PROPERTY PHOTOGRAPH FORM



2 of x

SEE INSTRUCTIONS IN HOW TO COMPLETE NATIONAL REGISTER FORMS TYPE ALL ENTRIES ENCLOSE WITH PHOTOGRAPH

1 NAME			
HISTORIC	Cream Hill Agricultura	al School	
AND/OR COMMON	Cream Hill Farm		
2 LOCATION			
CITY, TOWN	VICINITY OF	COUNTY	STATE
	Cornwall	Litchfield	CT
3 PHOTO REI	FERENCE		
PHOTO CREDIT	Donna Clouette	DATE OF PHOTO	1975
NEGATIVE FILED AT	Connecticut Historica Hartford, CT	l Commission	
4 IDENTIFIC	ATION		
	TION, ETC. IF DISTRICT, GIVE BUILDING NAME	E& STREET	ΡΗΟΤΟ ΝΟ.
Branch (and) C			

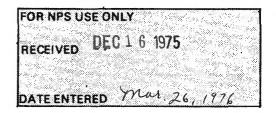
Front (east) facade of dwelling , view west



Form No. 10-301a (Pev. 10-7))

> UNITED STATES DEPARTMENT OF THE INTERIOR NATIONAL PARK SERVICE

NATIONAL REGISTER OF HISTORIC PLACES PROPERTY PHOTOGRAPH FORM



SEE INSTRUCTIONS IN HOW TO COMPLETE NATIONAL REGISTER FORMS TYPE ALL ENTRIES ENCLOSE WITH PHOTOGRAPH

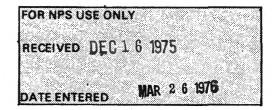
1 NAME			
HISTORIC	Cream Hill Agricultural S	chool	
AND/OR COMMON	Cream Hill Farm		· · · · · · · · · · · · · · · · · · ·
2 LOCATION			
CITY, TOWN	CornwallVICINITY OF	COUNTY Litchfield	STATE CT
3 PHOTO REI	FERENCE		
PHOTO CREDIT	Donna Clouette	DATE OF PHOTO	975
NEGATIVE FILED AT	Connecticut Historical Co Hartford, CT	mmission	
4 IDENTIFIC/	ATION		
	TION, ETC. IF DISTRICT, GIVE BUILDING NAME & STR	REET	PHOTO NO.
arge barn, Greel	k revival barn and part of s	hed, view north	4 uff



Form No. 10-301a (Pev. 10-7.)

> UNITED STATES DEPARTMENT OF THE INTERIOR NATIONAL PARK SERVICE

NATIONAL REGISTER OF HISTORIC PLACES PROPERTY PHOTOGRAPH FORM



SEE INSTRUCTIONS IN HOW TO COMPLETE NATIONAL REGISTER FORMS TYPE ALL ENTRIES ENCLOSE WITH PHOTOGRAPH

NAME				
HISTORIC Cream Hill Agricultural School				
AND/OR COMM	ON Cream Hill Farm			; ;
LOCAT	ION			
CITY, TOWN		VICINITY OF	COUNTY	STATE
	Cornwall		Litchfield	СТ
рното	REFERENCE			
PHOTO CREDIT	Donna Clouette		DATE OF PHOTO	1975
• NEGATIVE FILE		istorical Commission CT		

East facade, showing classroom wing and service building, view west