# United States Department of the Interior

National Park Service

### National Register of Historic Places Inventory---Nomination Form

See instructions in *How to Complete National Register Forms* Type ail entries—complete applicable sections

#### 1. Name

historic 30-by 60-Foot Tunnel

and/or common Full Scale Tunnel

## 2. Location

street & number Langley Research Center

city, town Hampton

state Virginia

## **3. Classification**

Category	Ownership	Status	Present Use	
district	<u> </u>	occupied	agriculture	museum
building(s)	private	unoccupied	commercial	park
X structure	both	work in progress	educational	private residence
site	<b>Public Acquisition</b>	Accessible	entertainment	religious
object	in process	$\underline{X}$ yes: restricted	X government	<u> </u>
	being considered	yes: unrestricted	industrial	transportation
	-	no	military	<u>X</u> other: Aeronautical

county

\_ vicinity of

## 4. Owner of Property

name National Aeronautics and Space Administration (NASA)

code

51

#### street & number

city, town	Washington
citv. town	nabiiriig con

\_\_\_\_ vicinity of

state D.C. 20546

For NPS use only

received

congressional district

Hampton

date entered

not for publication

code 650

Research

# 5. Location of Legal Description

courthouse, registry of deeds, etc. National Aeronautics and Space Administration (NASA)

#### street & number Real Property Management Office Code NXG

city, town Washington

state D.C. 20546

# 6. Representation in Existing Surveys

title	None	has this property been determined eligible? yes r				
date		federal	state	county	incal	
depos	sitory for survey records					

city, town

## 7. Description

Condition		Check one	Check one
<u>X</u> excellent	deteriorated	unaltered	_X_ original site
good	ruins	<u>X</u> altered	moved date
fair	unexposed		

#### Describe the present and original (if known) physical appearance

The Full Scale Tunnel is in building 643 in the East Area of Langley Research Center.

The general arrangement of the Full Scale Tunnel is shown in Appendix 1 at the rear of this report. The tunnel is a double return flow type with an open throat having a horizontal dimension of 60 feet and a vertical dimension of 30 feet. On either side of the test chamber is a return passage 50 feet wide, with a height varying from 46 to 72 feet. The entire equipment is housed in the structure, the outside walls of which serve as the outer walls of the return passages. The over-all length of the tunnel is 434 feet by 222 feet and the maximum height is 97 feet. The framework is on structural steel and the walls and roof are of 5/16-inch corrugated cement asbestos sheets. The entrance and exit cones are constructed of 2-inch wood planking, attached to a steel frame and covered on the inside with galvanized sheet metal as protection against fire.<sup>1</sup>

The test section in the open throat is 30 feet high and 60 feet wide and can accommodate airplanes or models having spans to about 40 feet. The tunnel is powered by two four-blade, 35.5 foot diameter fans, each driven by a 4000-horsepower electric motor. Airflow from the dual propellers is split right and left into two streams; doubling back between the test section and the building's wall, the streams are reunited prior to entering the throat of the test section.

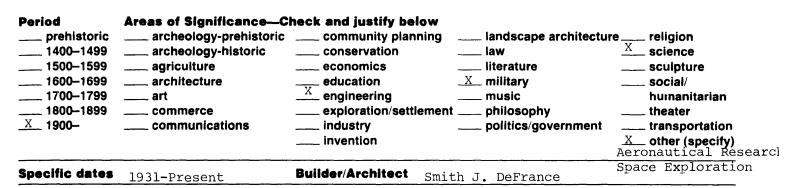
The maximum air-speed of the tunnel is about 100 mph. When this tunnel was first placed in operation in 1931, its maximum air-speed was equal to the top speed of many airplanes then flying. Since then, not only has the maximum speed of airplanes far surpassed that of the tunnel, but transonic and super-sonic airplanes operate in realms into which low-speed data cannot be extrapolated. The design of these airplanes, however, has required wing shapes and airfoil sections that sometimes result in poor low speed characteristics. The Full Scale Tunnel is well suited to investigate means of alleviating these low speed problems because full or large scale hardware can be used, and the model or airplane is readily accessible.<sup>2</sup>

In addition to the testing capabilities of extensive flow measurement and visualization for large scale-models, the tunnel is equipped with shielded struts for six-component scale balance testing, and can also be used for free-flight testing of subscale models. These tests are particularly suited to the study of high-angle-of-attack flight dynamics for advanced fighter configurations.<sup>3</sup>

The Full Scale Tunnel was upgraded in 1973 and is scheduled to be upgraded in 1984. Work in both cases primarily involved work done on the electric motors that power the fans. At the current time, principal research for this facility is directed at the study of the low-speed aerodynamics, static and dynamic stability and control, and associated flow characteristics of military, general aviation, and commuter aircraft.<sup>4</sup>

1 .-

# 8. Significance



#### Statement of Significance (in one paragraph)

By 1929 the original NACA Langley wind tunnel complex was completed and turning out useful high quality aerodynamic research data. In spite of this achievement NACA engineers realized that there was a gap in their wind tunnel inventory. They needed a full scale wind tunnel.

Although the Variable Density Tunnel gave NACA engineers confidence in scaling up test results from models, several research areas could be explored only with full-scale models or with actual aircraft. The VDT was limited when the aerodynamic characteristics of a complete airplane were desired because it was practically impossible to build a model of the required size that is a true reproduction of a complete airplane. This difficulty is increased by the requirement that the model withstand large forces. Some of the questions that needed to be answered involved solving drag penalties due to external struts, surface gaps, air leaks, and engine cooling insulation. These questions could only be answered by using full scale aircraft. Models simply would not work. Previous experience with the Propeller Research Tunnel, which had a large scale test section, gave NACA engineers the confidence to attempt to build the Full Scale Tunnel.

Under the leadership of Smith J. De France, the design of the Full Scale Wind Tunnel began at Langley in 1929. With funds appropriated before the start of the Depression, NACA was able to buy materials and labor at bargain prices. In addition a large pool of talented but now unemployed aeronautical engineers was available to work on the project. The work progressed quickly and by 1931 the tunnel was complete.

The significance of the Full Scale Tunnel was immediately apparent to NACA engineers. Drag tests in the tunnel indicated surprisingly large performance penalities from external struts and other exposed aircraft parts. This information had been suspected by NACA engineers for some time but with the completion of the Full Scale Tunnel the engineers now had the data needed to correct the problem. Soon a large procession of military aircraft was dispatched to Langley for drag cleanup tests. Before and during World War II practically every high performance aircraft used by the United States was checked out at the Full Scale Tunnel. The tunnel operated 24 hours a day 7 days a week during the war performing drag cleanup tests for the military. For most of the war the Full Scale Tunnel was the only tunnel in the country and in the world capable of performing these tests. The importance of the tunnel was so evident that the United States built an even larger Full Scale Tunnel at the Ames Research Center in 1944.<sup>5</sup>

# 9. Major Bibliographical References

See	continuation	sheets

# **10. Geographical Data**

Acreage of nominated property 434 feet x 222 feet

Quadrangle name Hampton

**UMT References** 

A 1 8 Zone	3 8 0 7 4 0 Easting	4 1 0 4 7 0 0 Northing
c		
E		
G		

B Zone	Easting	Northing
F		
ਸ∟∟		

Quadrangie scale <u>1:24,000</u>

#### Verbal boundary description and justification

The boundary of the Full Scale Tunnel is defined by the outside perimeter of Building 643 in the East Area of the Langley Research Center.


List all sta	tes and counties for p	roperties ove	erlapping state	or county boundaries
state		code	county	code
state		code	county	code
11. F	orm Prepar	ed By		
name/title	Harry A. Butowsky			
organization	National Park S	Service		<b>date</b> May 15, 1984
street & num	ber Division of H:	story		telephone (202) 343-8168
city or town	Washington, D.C.	20240		state
12. S	tate Histor	ic Pres	servatio	n Officer Certification
The evaluate	d significance of this pro	perty within th	e state is:	
	national	state	local	
665), I hereby according to		or inclusion in es set forth by	the National Reg	Historic Preservation Act of 1966 (Public Law 89– gister and certify that it has been evaluated rk Service.
title		+ <sub>22</sub> ,		date
For NPS I hereb	use only by certify that this property	y is included in	the National Rec	
Kooper of	t the National Posister			date
veehet o	f the National Register		í.	
Attest:				date

Chief of Registration

Continuation sheet

#### United States Department of the Interior National Park Service

### National Register of Historic Places Inventory—Nomination Form



The Full Scale Tunnel has proved to be a remarkably adaptive research tool. In recent years modern aircraft of all types have been tested in the tunnel. These aircraft include the Harrier VTOL fighter, the F-16, the American supersonic transport, the X-29A-a forward swept wing experimental fighter, the Space Shuttle, the Lunar Landing Test Vehicle, and many others.

8

Item number

Because of its unique performance the Full Scale Tunnel is of singular importance not only in the area of aeronautical research but also in the theme of support facilities that contributed the American victory in World War II. The superiority of American designed and built fighters and bombers was due in no small part to the testing that these aircraft received in the Full Scale Tunnel.

#### **United States Department of the Interior** National Park Service

### National Register of Historic Places Inventory—Nomination Form



Continuation sheet

Item number 7, 8

Page 3

Footnotes

- 1. National Advisory Committee for Aeronautics, <u>The N.A.C.A. Full-Scale</u> <u>Wind Tunnel-Technical Report 45</u> (Washington, D.C.: National Advisory Committee for Aeronautics, 1933), pp. 292-93.
- 2. National Aeronautics and Space Administration, <u>Langley Test Highlights</u> <u>1982-Technical Memorandum 84655</u> (Hampton, Va.: <u>Langley Research Center</u>, <u>1983</u>), p. 3.

Donald D. Baals and William R. Corliss, <u>Wind Tunnels of NASA</u> (Washington, D.C.: National Aeronautics and Space Administration, 1981), p. 23.

- 3. Ibid.
- 4. Langley Facilities Program Development Office, LaRC Data for Facilities Catalogue (Unpublished Internal Memorandum, August 4, 1983), p. 3.
- 5. Baals, pp. 22-3.

#### United States Department of the Interior National Park Service

### National Register of Historic Places Inventory—Nomination Form



1

Continuation sheet Item number 9 Page

Major Bibliographic References

Anderton, David A. Sixty Years of Aeronautical Research: 1917-1977. Washington, D.C.: National Aeronautics and Space Administration, 1978.

Anderson, John D. Jr. Introduction to Flight: Its Engineering and History. New York: McGraw Hill Book Company, 1978.

Baals, Donald D., and Corliss, William R. Wind Tunnels of NASA. Washington, D.C.: National Aeronautics and Space Administration, 1981.

Characteristics of Nine Research Wind Tunnels of the Langley Aeronautical Laboratory. Washington, D.C.: National Advisory Committee for Aeronautics, 1957.

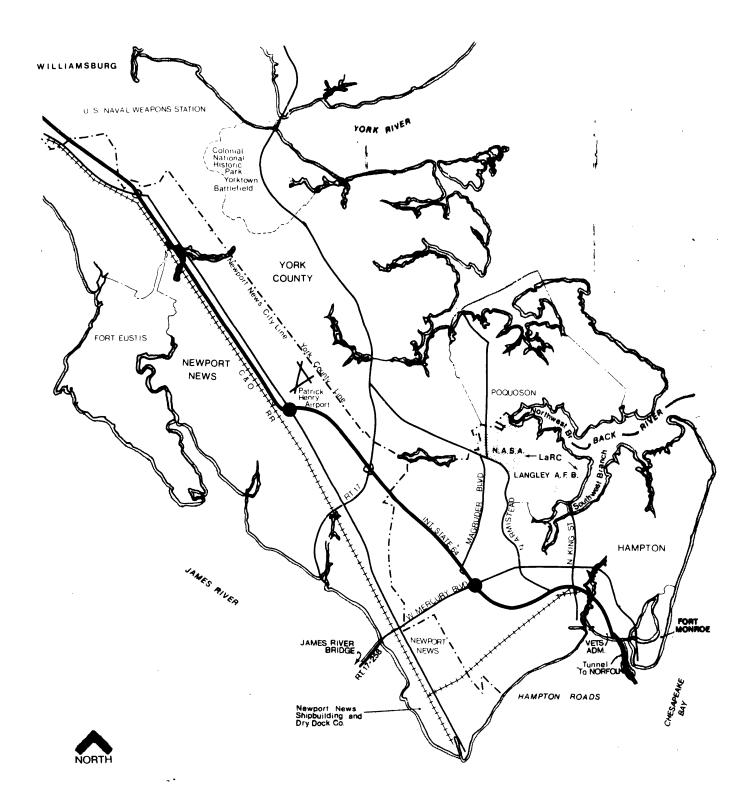
Gray, George W. Frontiers of Flight: The Story of NACA Research. New York: Alfred E. Knopf, 1948.

Langley Research Center Facilities Program Development Office. LaRC Data for Facilities Catalogue. Hampton, Va., Unpublished Internal Memorandum, August 4, 1983.

Langley Test Highlights 1982-Technical Memorandum 84655. Hampton, Va.: Langley Research Center, 1983.

N.A.C.A. Full Scale Wind Tunnel Technical Report 459. Washington, D.C.: National Advisory Committee for Aeronautics, 1933.

Pope, Alan and Harper, John J. Low-Speed Wind Tunnel Testing. New York: John Wiley & Sons, 1966.



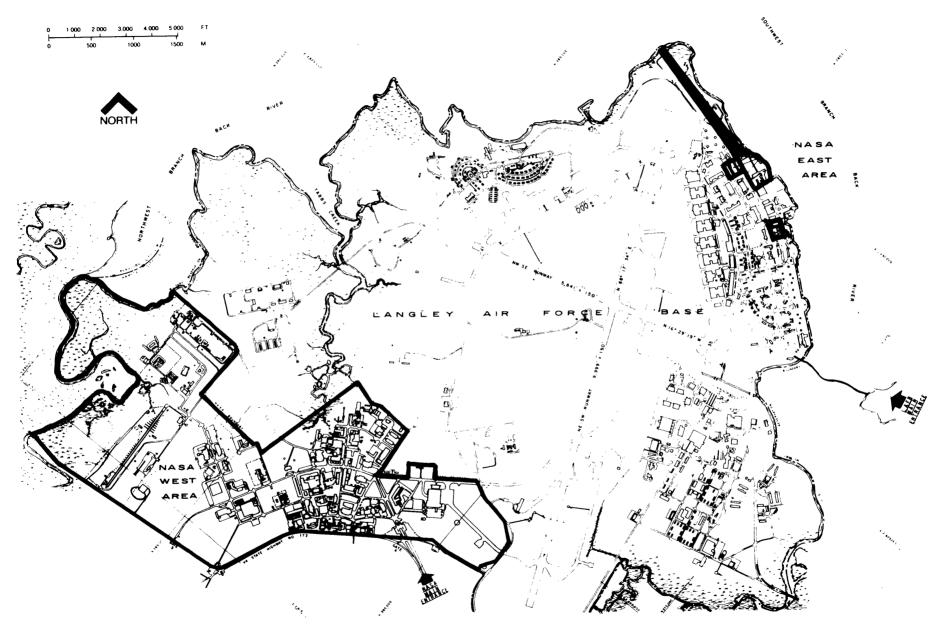
.



National Aeronautics and Space Administration

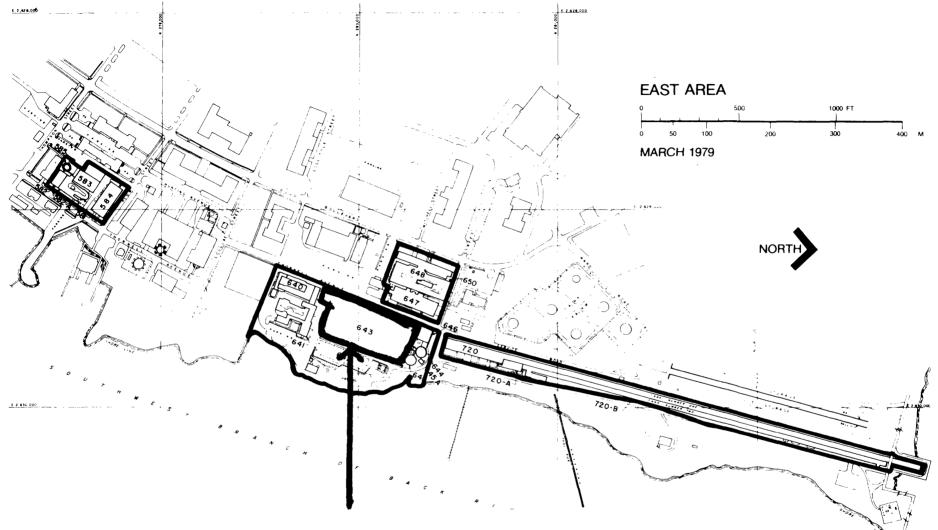
Langley Research Center Hampton, Virginia 23665

FIGURE 1-1 Regional Map





Langley Research Center Hampton, Virginia 23665 FIGURE 1-2 Combined East & West Area



Full Scale Tunnel Building 643 18/380740/410700

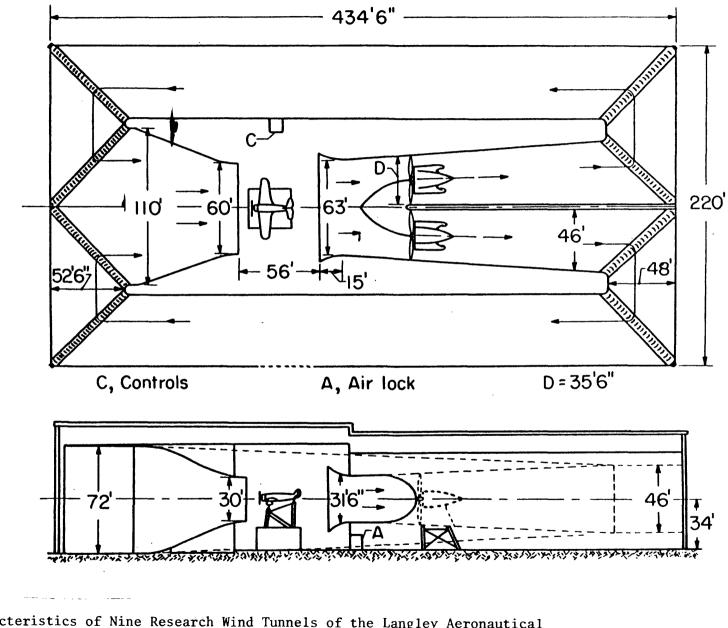


Langley Research Center Hampton, Virginia 23665

FIGURE 1-3

Appendix 1

Plan and elevation sketch of the Langley full-scale tunnel.



Source Characteristics of Nine Research Wind Tunnels of the Langley Aeronautical Laboratory (Washington, D. C.: National Advisory Committee for Aeronautics 1957), p. 99.