


Form No. 10-301a (Rev. 10-74)

> UNITED STATES DEPARTMENT OF THE INTERIOR NATIONAL PARK SERVICE

NATIONAL REGISTER OF HISTORIC PLACES PROPERTY PHOTOGRAPH FORM



SEE INSTRUCTIONS IN HOW TO COMPLETE NATIONAL REGISTER FORMS TYPE ALL ENTRIES -- IENCLOSE WITH PHOTOGRAPH

1	NAME			
	HISTORIC	Ether Dome		
	AND/OR COMMON	Ether Dome	8.	
2	LOCATION			
	CITY, TOWN	VICINITY OF Boston	COUNTY Suffolk	STATE Massachusetts
3	PHOTO REFERENCE			
	PHOTO CREDIT	Polly M. Rettig, Landmark Project	Review DATE OF PHOTO	April, 1975
	NEGATIVE FILED AT	EDAT Historic Sites Survey, National Park Service, 1100 L Street NW., Washington, D.C. 20240		


IDENTIFICATION

DESCRIBE VIEW, DIRECTION, ETC. IF DISTRICT, GIVE BUILDING NAME & STREET

PHOTO NO. 1

View from above--south (front) elevation of Bulfinch Building and roof of Ether. Dome.

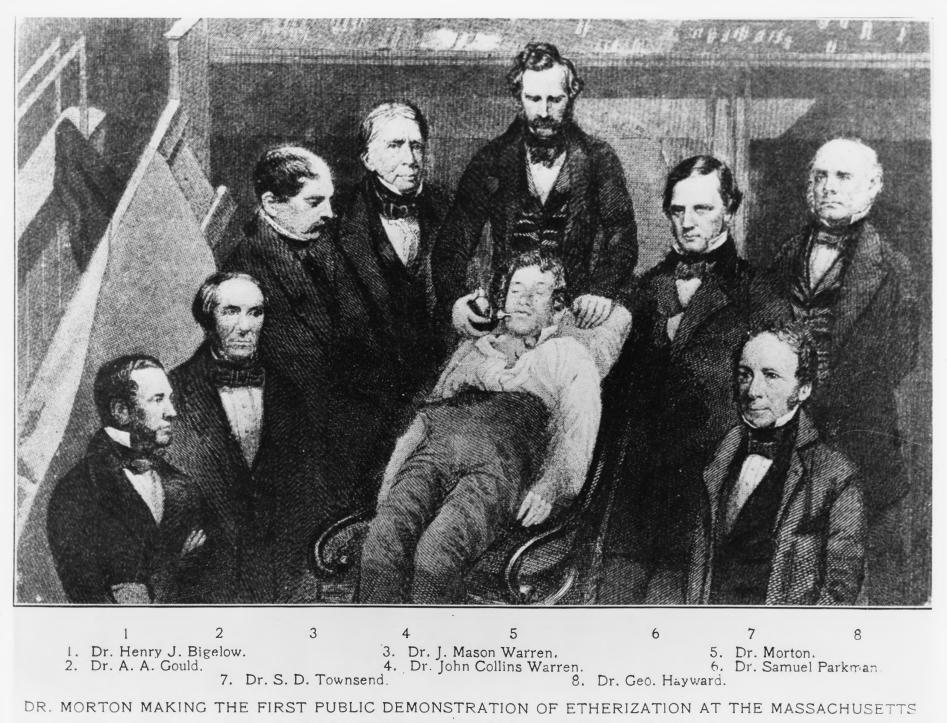
INT: 2983-75



The original building of the Massachusetts General Hospital, designed by Charles Bulfinch. The "ether dome" can be seen at the top of the central section of the structure:



The "ether dome" as it appeared in 1961. The room has not been changed since then.



GENERAL HOSPITAL, BOSTON, OCTOBER 16, 1846.



The Boston Medical Library's painting of the operation in the "ether dome," October 16, 1846.



A photograph of an operation in the "ether dome" a few months after October 16, 1846.

P143