

#### Grand Canyon Power House, northeast corner

#### Grand Canyon National Park



# East elevation, Grand Canyon Power House

### Grand Canyon National Park




# North elevation of Grand Canyon Power House



# Grand Canyon Power House from the northwest




Grand Canvon Power House interior. Tanks and heavy steel work on the right are original. Space framing and wood decking above are recent additions, but are totally removable and are not attached to the structure.




Original Fairbanks-Morse diesel generators with catwalks above. Grand Canyon Power House

Grand Canyon National Park



Fairbanks-Morse diesel generator with catwalk above.

Grand Canyon Power House



# Fairbanks-Morse diesel generator Grand Canyon Power House



## Detail of Fairbanks-Morse diesel generator Grand Canyon Power House




Detail of Fairbanks-Morse diesel generators and gauges Grand Canyon Power House




Detail of overhead hoist and steel track for working on diesel generators.

Grand Canyon Power House Grand Canyon National Park



#### Detail of Fairbanks-Morse diesel generator.

# Grand Canyon Power House Grand Canyon National Park



Fairbanks-Morse diesel generators with catwalk above Grand Canyon Power House



### Central portion of south elevation

# Grand Canyon Power House Grand Canyon National Park



#### Northeast corner of Grand Canyon Power House



## Southeast corner of Grand Canyon Power House.



Grand Canyon Power House, northeast corner. Note stone and concrete work particularly below the balcony.





Corner of power house showing stone and concrete work and steel-sash industrial windows. Grand Canyon Power House



Southeast corner of Grand Canyon Power House showing details of stone and concrete work and balcony railing detail.