

U.S. Commissioner's Court Chisana Historic District Chisana, Alaska Jet Lowe, 1982, HABS, view north



First N.P. Nelson Cabin Chisana Historic District Chisana, Alaska Jet Lowe, 1982, HABS, view south



Left to right Herst cabin, U.S. Comm. Ct., U.S. Comm. residence (rear) Chisana Historic District Chisana, Alaska Jet Lowe, 1982, HABS, view southeast



Post Office and Cache Chisana Historic District Chisana. Alaska Jet Lowe. 1982. HABS. view northwest



Ca. 1933

Chitina, Alaska.

CHITINA TIN SHOP, light Center

APR 2 5 1979 172

W.A. Koeninger

between two larger buildings.

Photo: VAL-049-1

Chitina Tin Shop (AHRS VAL-049) | 1979
Chitina, Alaska, Valer, Chitina, Whittier Dursion
Photo by: Anchorage Historical and Fine
Arts Museum
Negative: Anchorage Historical and Fine
Arts Museum
Railroad and business district, Chitina,
1933, Tin shop in upper right foreground

Fine Arts Museum
121 WEST 7TH AVENUE
ANGHORAGE, ALASKA 99501

B 71. X.5.32

please credit




Aerial View, Chisama Historic District tet howe 1982, HABS, view SW Chisana Glacier moraine upper left Johnson Creek and Chisana Kiver



Women's Jail Chisana Historic District Chisana, Alaska Jet Lowe, 1982, HABS View east, interior note diamond shaped details near window



Women's Jail Chisana Historic District Chisana, Alaska Jet Lowe 1982, HABS, view northwest

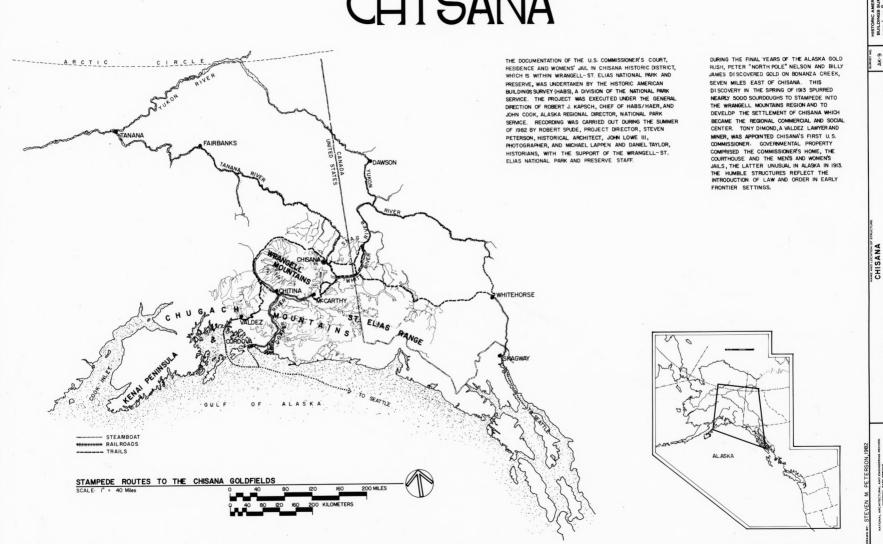


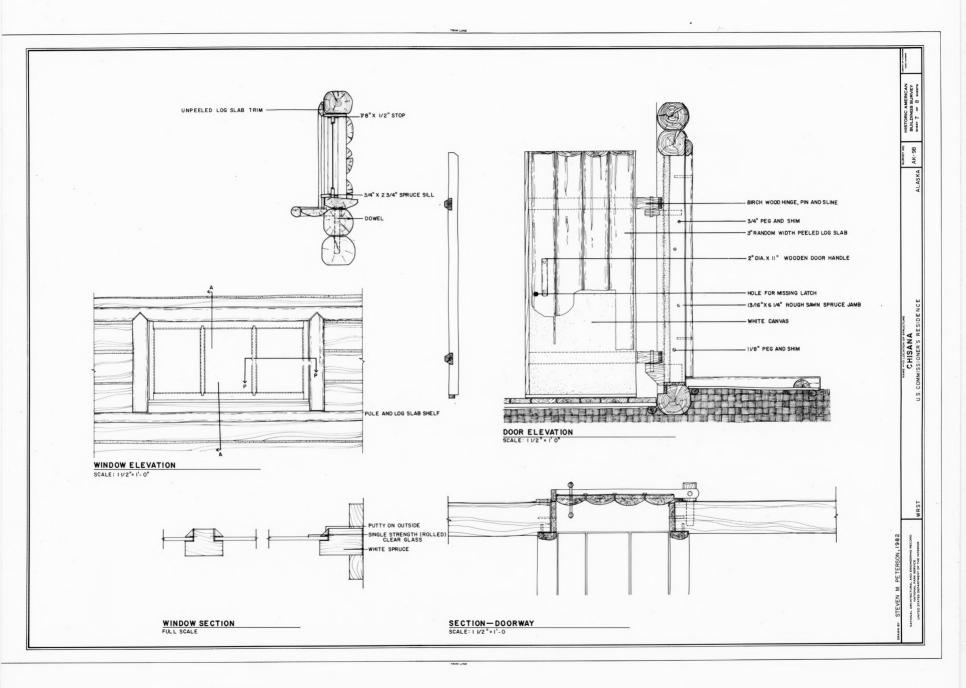
U.S. Commissioner's Court Chisana Historic District Chisana, Alaska Jet Lowe. 1982, HABS, view southwest interior

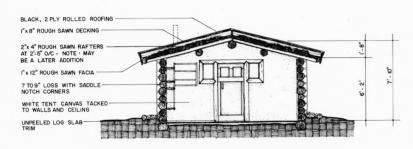


-Herst cabin Chisana Historic District Chisana, Alaska Jet Lowe, 1982, HABS, view north

CHISANA







SECTION A - A SCALE: 3/8" = 1' - 0"



SECTION B - B MATERIAL NOTES

MAIN CABIN:

WALLS - 7" TO 9" UNPEELED LOGS, INTERIOR FACE HEWN TO FACILITATE DRYING WHEN CONSTRUCTED. WALLS - 7" TO 9" UNPEELED LOGS, INTERIOR FACE HEWN TO FACILITATE DRYING WHEN CONSTRUCTED.

LOGS ARE CHNINED WITH 1/2" STICK POLES, PARTS FROM BLAZO WOODEN FUEL BOXES, AND

MOSS. SURFACE IS COVERED WITH DARK GREEN BURLAP WHICH IS STRETCHED AND TACKED

TO SURFACE. LOGS JOINED WITH A SADDLE NOTCH.

FLOOR - 1" X RANDOM WITHO (7" TO 9") ROUGH SAWN PLANKING WHICH IS NAILED TO WOODEN

STRINGERS (AT 2" - 6" ON CENTER) THAT REST ON GRADE. NO EVIDENCE OF ANY FLOOR

COVERNG.

COVERING.

CEILING - SAMN SPRICE SLAB CEILING, RESTS ON 9" AVERAGE LOG PURLINS. THE CEILING AND PURLINS ARE COVERED WITH DARK GREEN BURLAP. MOSS AND SOD ON TOP OF CEILING PROVIDES 5" OF NSULATION. IN LATER YEARS A NEW ROOF WITH 2" X 5" RAFTERS, I" X 8" ROUGH SAMN PLANKING AND A ONE-PICY ROLLED ROOF COVERING WERE ADDED.

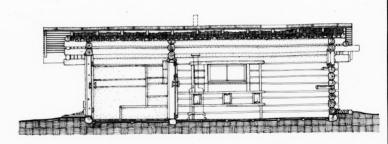
FRONT ENTRY:

CANVAS

KONT ENTRY:
WALLS - 7" TO 9" UNPEELED LOGS FOR BOTTOM THREE LOGS.
(NOTE: AT A LATER PERIOD THE WALLS WERE TOTALLY ENCLOSED WITH 8" LOGS AND HUDSON BAY CORNERS. CONSTRUCTION INDICATES THAT THE FRONT ENTRY ORIGINALLY SERVED AS AN OPEN PORCH.)

INTERIOR SURFACE HAS BEEN HEWN FLAT TO FACILITATE DRYING AND COVERED WITH A HEAVY WEIGHT WHITE CANVAS COVERING.
FLOOR - I" X RANDOM WIDTH (7" AVERAGE) ROUGH SAWN PLANKING. A SECOND SURFACE OF

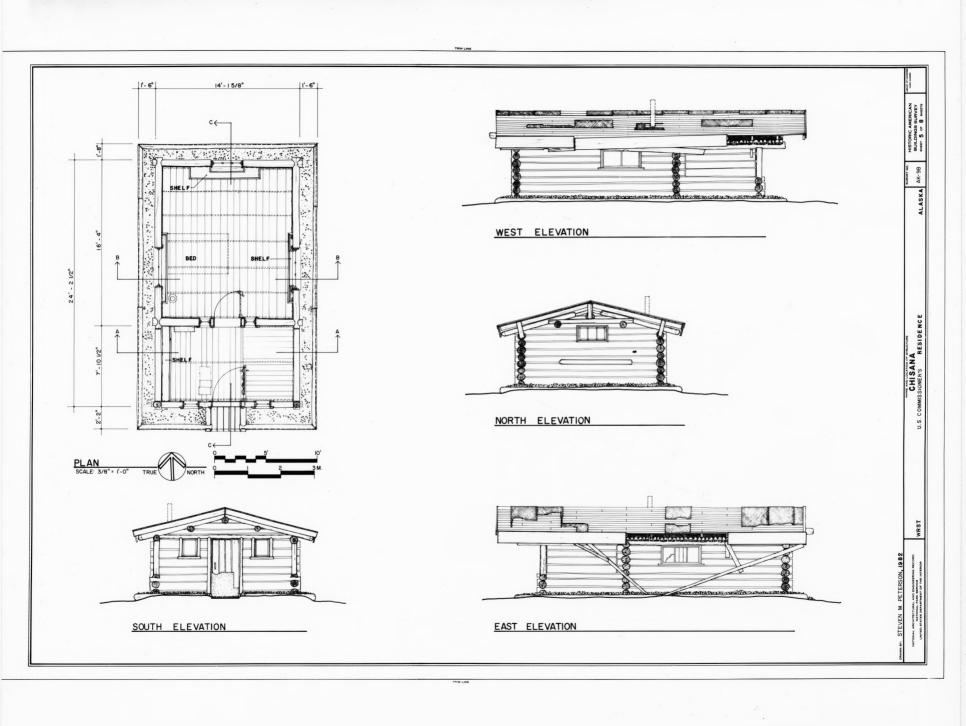
SIMILAR PLANKING HAS BEEN ADDED ON THE EAST 1/2 OF THE ENTRY FLOOR. NO EVIDENCE OF ANY FLOOR COVERING.
CEILING - SAME CONSTRUCTION AS IN MAIN CABIN. INTERIOR SURFACE COVERED WITH WHITE



SECTION C - C

CHISANA

98



MATERIAL NOTES:

ORIGINAL BUILDING:

RIGINAL BUILDING:

WALLS- 9" TO II" LOGS, UNPEELED WITH "V" NOTCH AT THE CORNERS. INTERIOR SURFACES

HEWN TO FACILITATE DRYING WHEN CONSTRUCTED. INTERIOR DOOR AND WINDOW

TRIM PAINTED DARK EMERALD GREEN. NO MOICATION OF INTERIOR WALL COVERING.

FLOOR- 1/14" X RANDOM WIDTH (7) 2" TO 10") ROUGH SAWN SPRUCE PLANKING NALLED TO

LOG STRINGERS AT 3"9" ON CENTER. STRINGERS LOCATED ON GRADE NO NOICATION

CF ADDITIONAL FLOOR COVERING.

ROOF
AS INDICATED ON DRAWINGS.

FRONT ADDITION: WALLS- 5 I/2" LOGS, UNPEELED WITH HUDSON BAY CORNERS. CHINKED WITH MOSS, IN-TERIOR SURFACE HEWN, NO COVERINGS.

FLOOR- SAME AS MAIN CABIN ... SOME REMOVED WITH DIRT EXPOSED.

ROOF- SAME AS MAIN CABIN.

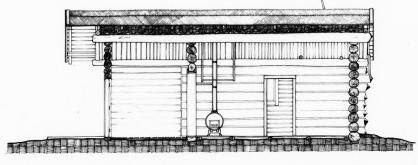
WEST ADDITION:

WALLS- 5" PEELED LOGS, SADDLE NOTCHED CORNERS, CHINKED WITH MOSS, NO INTERIOR COVERINGS

COVERINGS.

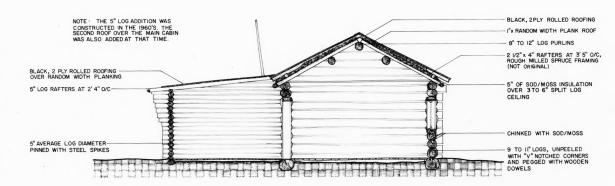
TA STORY ON CENTER. THE STRINGERS REST ON GRADE. NO OTHER FLOOR COVERINGS ARE EVIDENT.

ROOF5" LOG RAFTERS AT 1"4" ON CENTER, COVERED WITH RANDOM WIDTH, ROUGH SAWN SPRUCE PLANKING COVERED WITH TWO LAYERS OF ROLLED ROOFING. SOD ADDED ON TOP FOR INSULATION PURPOSES.



SECTION B-B





SECTION A-A SCALE . 3/8" = 1' - 0"



