NPS Form 10-900

1. Name of Property

Wisconsin Word Processing Format (Approved 1/92)

RECEMINE Do 220280

MAY 2 9 2015

Nat. Register of Historic Places National Park Service

United States Department of Interior National Park Service

National Register of Historic Places Registration Form

This form is for use in nominating or requesting determinations for individual properties and districts. See instructions in *How to Complete the National Register of Historic Places Registration Form* (National Register Bulletin 16A). Complete each item by marking "x" in the appropriate box or by entering the information requested. If an item does not apply to the property being documented, enter "N/A" for "not applicable." For functions, architectural classification, materials, and areas of significance, enter only categories and subcategories from the instructions. Place additional entries and narrative items on continuation sheets (NPS Form 10-900A). Use a typewriter, word processor, or computer, to complete all items.

other names/site nu	ımber Spel	lman Monument	Company				
2. Location							
street & number city or town state Wisconsin	615 Phillips Sauk City code	Boulevard WI county	Sauk County	code	N/A N/A 111	not for p vicinity zip code	53583
3. State/Federal	Agency Cert	tification					
			onal requirements set f				
			. I recommend that this litional comments.)	property be cons		1	ationally
statewide X locally Signature of certifying	ng official/Title	tion sheet for add	litional comments.)	property be cons		ignificant_n	ationally
Signature of certifying State Historic Prostate or Federal ager In my opinion, the pro-	ng official/Title reservation O ncy and bureau operty _ meets _ do	fficer - Wisco	litional comments.)	Date		1	ationally
Signature of certifying State Historic Processing State or Federal ager In my opinion, the processing state of the processing	ng official/Title reservation O ncy and bureau operty _ meets _ do	fficer - Wisco	onsin	Date		1	ationally
Signature of certifying State Historic Prostate or Federal ager	ng official/Title reservation O ncy and bureau operty _ meets _ do eet for additional	fficer - Wisco	onsin	Date	5/2	1	ationally

Spellman Granite Works		Sauk County	Wisconsin
Name of Property		County and St	tate
4. National Park Service	e Certification		-37-0
Nhereby certify that the property is: entered in the National Register. See continuation sheet. determined eligible for the National Register. See continuation sheet. determined not eligible for the National Register. See continuation sheet. removed from the National Register. other, (explain:)	Signature of the	Z Zubara Olfa le Keeper	Date of Action
5. Classification			
Ownership of Property (check as many boxes as as apply) X private public-local public-State public-Federal	Category of Property (Check only one box) X building(s) district structure Site Object		rces within Property eviously listed resources noncontributing 0 buildings 0 sites 0 structures 0 objects 0 total
Name of related multiple pr (Enter "N/A" if property not p listing.)		Number of contri previously listed i	buting resources n the National Register
6. Function or Use			
Historic Functions (Enter categories from instru INDUSTRY/Manufacturing		Current Functions (Enter categories from in COMMERCE/Business WORK IN PROGRESS	nstructions)
7. Description			
Architectural Classificatio (Enter categories from instru	uctions)	Materials (Enter categories from in Foundation: concrete	nstructions)
Late 19 th and Early 20 th Cen	tury American Movements	Walls: other	
Other: Front Gabled		Roof: asphalt sh	ningle
<u> </u>		Onici. 197A	

Narrative Description (Describe the historic and current condition of the property on one or more continuation sheets.)

Spellman Granite Works Wisconsin Sauk County

Name of Property County and State

8. Statement of Significance

ficance
es
son iterion B is marked)
nerion B is marked)
tion
ler

Narrative Statement of Significance (Explain the significance of the property on one or more continuation sheets.)

Spellman Gran			Sauk County	Wisconsin
Name of Prop	perty		County and S	State
9. Major I	Bibliographic F	References		
(Cite the boo	ks, articles, and oth	her sources used in preparing this	s form on one or more conti	tinuation sheets.)
X prelimin listing (3 previous Register previous the Nati designat landmar recorded	ary determination of 36 CFR 67) has been sly listed in the National Register and a National History k	en requested tional ible by	X State Historic Other State A Federal Ager Local govern University X Other	ncy
10. Geogra	aphical Data			
Acreage of F		.86 acres onal UTM references on a contin	nuation sheet.)	
1 16T	278860	4793996	Zana Fast	4! Nauthina
Zone	Easting	Northing	Zone East	ting Northing
Zone	Easting	Northing	Zone East: See Continuat	e e
		(Describe the boundaries of the		•
11 Form 1	Prenared By			

August 5, 2014 (541) 285-0352 53589

date telephone zip code

WI

state

Gail R. Klein, Historic Preservation Consultant

607 East Street

Stoughton

name/title organization street & number

city or town

Spellman Granite Works Sauk County Wisconsin

Name of Property County and State

Additional Documentation

Submit the following items with the completed form:

Continuation Sheets

Maps A USGS map (7.5 or 15 minute series) indicating the property's location.

A sketch map for historic districts and properties having large acreage or numerous resources.

Photographs Representative black and white photographs of the property.

Additional Items (Check with the SHPO or FPO for any additional items)

Property Owner

Complete this item at the request of SHPO or FPO.)

name/title Rod Schwegel and Lori Recker

organizationFOLRdateAugust 5, 2014street & number615 Phillips Boulevardtelephone608-643-2363city or townSauk CitystateWIzip code53583-1380

Paperwork Reduction Act Statement: This information is being collected for applications to the National Register of Historic Places to nominate properties for listing or determine eligibility for listing, to list properties, and to amend existing listings. Response to this request is required to obtain a benefit in accordance with the National Historic Preservation Act, as amended (16 U.S.C. 470 et seq.).

Estimated Burden Statement: Public reporting burden for this form is estimated to average 18.1 hours per response including time for reviewing instructions, gathering and maintaining data, and completing and reviewing the form. Direct comments regarding this burden estimate or any aspect of this form to the Chief, Administrative Services Division, National Park Service, P.O. Box 37127, Washington, DC 20013-7127; and the Office of Management and Budget, Paperwork Reductions Projects, (1024-0018), Washington, DC 20503.

National Park Service

National Register of Historic Places Continuation Sheet

Section 7 Page 1

Spellman Granite Works Sauk City, Sauk County, Wisconsin

Introduction

The Spellman Granite Works was established in this building, which was moved to the site in 1917 and expanded in 1921. It is a utilitarian, front-gabled, vernacular form industrial building in the Village of Sauk City, Sauk County, Wisconsin. The property consists of the building and the associated lawn and parking lot north and south of the building.

Site

Located within the northwestern half of the block bounded by Phillips Boulevard, Dallas Street, Jackson Street, and Franklin Street, Spellman Granite Works is located at the western edge of the original town plat of the Village of Sauk City. Newer commercial buildings are located along this section of Phillips Boulevard, while the areas immediately north, east, and west of the property contain older single-family houses. Public sidewalks with grass terraces are located along Phillips Boulevard and Jackson Street; a concrete walk provides access from Dallas Street to the entry stoop on the building's west side. A mown grass lawn is located south and east of the building; this lawn is bounded on the east side by an approximately 400 foot-long section of abandoned railroad tracks. This track, owned by others and not part of the nominated property, is a disused section of the Chicago, Milwaukee & St. Paul Railroad. It extends from the northeast corner of Franklin and Jackson streets to a point about 10 feet north of the Phillips Boulevard sidewalk (the railroad tracks have been removed from the Phillips Boulevard crossing). The spur line that led from this section of track to the interior of the workshop is no longer extant. A gravel yard, historically used for raw stone storage, and a number of mature trees are located north of the building (see Figure 1).

This 9,800 square-foot, front-gabled vernacular building consists of two distinct building masses arranged in an irregular plan with the front of the building facing west toward Dallas Street. The building is made up of the original one-story, rectangular, showroom moved to the site in 1917 and a large, two-story, workshop constructed in 1921 at the rear (north) of the earlier building. Smaller, one-story bays project from the north wall of the workshop. Each of the primary building masses has a concrete foundation and an asphalt-shingled gable roof (shingles are diamond-patterned on the roof of the showroom and on the northern roof slope of the workshop). As a utilitarian building, the Spellman Granite Work's primary character-defining features include its simple fenestration (consisting primarily of 8-over-1 double-hung windows), overhanging eaves along the roof of the workshop mass, heavy concrete braces along the east wall of the showroom, and metal-clad timber braces along the north and south walls of the workshop. The exterior has EIFS (Exterior Insulation and Finish System) and fiber cement board siding applied over the original concrete and clapboard wall material, installed c2005.

West Facade

The west facade contains the building's primary entrance and is asymmetrical, consisting of a central two-story, front-gabled workshop flanked by one-story showroom and office wings on each side.

United States Department of the InteriorNational Park Service

National Register of Historic Places Continuation Sheet

Section 7 Page 2

Spellman Granite Works Sauk City, Sauk County, Wisconsin

From left to right, the west facade of the north wing contains two 8-over-1 double-hung windows, a glass door, and another 8-over-1 double-hung window. From left to right, the west facade of the central workshop contains a bank of six single-pane windows with a built-in planter below and a glass door flanked by small, single-pane windows at the first story; the door is accessed via a low concrete stoop with metal pipe railings on each side. An asymmetrically-pitched awning roof with simple wood brackets and exposed rafter ends is located above the first story of the workshop mass; the wall below this is clad in EIFS in keeping with the aesthetic of the adjacent north and south wings. The second story of the workshop mass contains three evenly-spaced 8-over-1 double-hung windows. From left to right, the west facade of the south wing contains two single-pane casement windows, five 8-over-1 double-hung windows, and a glass door accessed by a small concrete stoop with metal pipe railings.

Since the building's construction between 1917 and 1921, alterations to the west facade have included the c.1963 addition of the asymmetrically-pitched awning roof, built-in planter, large window bank, and small single-pane windows to the workshop mass; the c.2005 addition of the three glass entry doors; the c.2005 removal of four windows from the showroom wing and the replacement of two 8-over-1 windows with single-pane casements; and the 2010 replacement of original wood 8-over-1 windows with vinyl 8-over-1 windows of the same size and style.

South Facade

The south facade is asymmetrical and consists of the southern walls of the south (showroom) wing and workshop. The southern facade of the south wing contains a ribbon of five single-pane windows sheltered by a low-pitched awning roof with simple wood brackets. The gable wall above this is clad in clapboard siding. At its western end, the southern facade of the workshop contains a slightly-recessed, two-story garage bay that has been clad in fiber-cement board siding. East of this, from left to right, the first story contains three 8-over-1double-hung windows, a modern overhead garage door (in a faux carriage door style), and two more 8-over-1double-hung windows. Seven metal-clad timber braces reach halfway up the height of the wall at regular intervals; each of these has an individual concrete footing. The second story of the workshop mass contains five smaller 8-over-1 double-hung windows.

Since 1921, alterations to the building's south facade have included the c.1963 removal of the original stepped parapet wall on the south wall of the showroom which was replaced by angled clapboards below the gable, a gabled awning, and a five-pane ribbon window. In addition, the original railroad bay entrance, visible as a framed recess in the south wall of the workshop mass, was enclosed c.2005 and a small garage door was added east of this at about the same time. In 2010, original wood 8-over-1 windows were replaced with vinyl 8-over-1 windows of the same size and style.

National Park Service

National Register of Historic Places Continuation Sheet

Section 7 Page 3

Spellman Granite Works Sauk City, Sauk County, Wisconsin

East Facade

The east facade is asymmetrical and consists of the eastern walls of the south (showroom) wing and workshop. From left to right, the east facade of the south wing contains two 8-over-1 double-hung windows, a single multi-pane pedestrian doorway, three 8-over-1 double-hung windows, and two single-pane casement windows. Three large, concrete braces reach about halfway up the height of the wall at regular intervals along the northern half of the wall. The east facade of the workshop mass contains four regularly-spaced 8-over-1 double-hung windows at the first story and four smaller 8-over-1 double-hung windows at the second story.

Alterations to the east facade include the c.2005 removal of four window openings and the addition of two casement windows to the east side of the showroom wing. In 2010, original wood 8-over-1 windows were replaced with vinyl 8-over-1 windows of the same size and style.

North Facade

The north facade is asymmetrical and consists of the northern walls of the workshop, projecting garage bay, and north wing. From left to right, the first story contains one 8-over-1 double-hung window; a metal pedestrian door; two 8-over-1 double-hung windows; a projecting 2-story garage bay with a metal overhead garage door and a single pedestrian door; a second metal overhead garage door; and two 8-over-1 double-hung windows in the northern wall of the north wing. Five metal-clad timber braces are located at intervals along the northern wall of the workshop; each of these has an individual concrete footing. The second story of the workshop mass contains four smaller 8-over-1double-hung windows. The eastern wall of the north wing contains a recessed entry porch with a single pedestrian door with glazing in its upper half.

Alterations to the north facade include the c.2005 construction of a metal-clad garage bay and the contemporaneous addition of the overhead garage door in the workshop's northern wall. In 2010, original wood 8-over-1 windows were replaced with vinyl 8-over-1 windows of the same size and style.

Interior

The interior of the building is divided into three distinct spaces: the public showroom space housed within the south wing, intermediate office space in the northeast quarter of the building, and the open workshop space comprising the remainder of the building. Growth and expansion necessitated a series of alterations, made during the period of significance. These changes, completed in 1963, included: the replacement of the showroom's board floor with concrete, the addition of drywall to the showroom walls and ceilings (in place of earlier wallboard paneling), the addition of a separate design room to

National Park Service

National Register of Historic Places Continuation Sheet

Section 7 Page 4

Spellman Granite Works Sauk City, Sauk County, Wisconsin

the southern end of the workshop, and the relocation of the two main offices from the southern to the northern end of the showroom.¹

Showroom

The showroom is accessed from the outside via a single glass door at the far southern end of its western wall. At the interior, it is accessed from the office space via a short hallway. The showroom is a large, open space with painted concrete floors and drywall on the walls and ceiling. An original arched wooden truss spans the room at its northern end; the truss is comprised of a gridwork of wooden slats. Metal tie rods are located overhead along the length of the showroom. Two rows of original glass pendant lights hang from the ceiling at regular intervals.

Offices

North of the showroom are a series of seven small offices and two restrooms. Two of the offices are located within the south wing, on either side of a short hallway. Both of these have carpeted floors with recently-added wooden baseboards, doors, and window surrounds. The western office contains a pair of pass-through windows with a sliding glass sash. The remaining five offices are located within the workshop mass and north wing. Some of the offices within the workshop space are framed out separately while others are of concrete block construction. Each of these offices has a carpeted floor with recently-added wooden baseboards, window surrounds, and doors. One has a drop ceiling with one concrete block wall. Each of the small bathrooms shares a concrete block wall and contains modern bathroom fixtures. These offices were built into the north end of the showroom wing and west end of the workshop in about 2000.

Workshop

The majority of the two-story building mass is open space that originally served as a workshop for stone cutting, carving, polishing, and etching. This space has a dirt floor, board walls, and an open beam ceiling. Metal, factory-style lights hang from the ceiling. An original metal flywheel is mounted to a steel I-beam above the main workshop space. The frame of the original railway door is located in the workshop's northern wall. The offices, restrooms, and garage bay that are located in the workshop mass have been framed out at a height of one story within the two-story mass so that the original workshop walls and ceilings are visible above these spaces.

Integrity

The Spellman Granite Works is in good condition and retains a moderate degree of overall integrity. Changes made by the company during the property's period of significance (1917-1965) include the mid-century "modernization" of the building's south and west facades; these updates consisted of the

¹ Sauk City 125th Jubilee Historical Album (Sauk City, WI: Sauk City Library, 1979), 93-94. Jeanne Miller (owner, Spellman Monument Company, Inc.), telephone interview, August 1, 2014.

United States Department of the InteriorNational Park Service

National Register of Historic Places Continuation Sheet

Section 7 Page 5

Spellman Granite Works Sauk City, Sauk County, Wisconsin

addition of the gabled awnings above the primary south and west entrances, the addition of the built-in planter to the western façade of the workshop, and the addition of fixed-sash window banks to both the south and west elevations. At the same time, the company updated the showroom space with the addition of a concrete floor and drywalled walls and ceilings. Because these changes were made by the Spellman Company during the property's period of significance, they do not diminish the building's overall integrity.

Since 1965, the renamed Spellman Monument Company removed the rooftop signboard that ran the length of the showroom wing and added additional interior office space, and in the early 1970s the stepped parapet on the south wall of the showroom was removed. Otherwise, few changes were made until c2005 when the property was sold to a new owner who added the existing fiber cement board over the original clapboards of the workshop mass and EIFS wall material over the original concrete walls of the showroom and north wing. The most recent alteration occurred in 2010 when the building's original wood 8-over-1 windows were replaced with customized 8-over-1 vinyl windows in keeping with the size, scale, and appearance of the originals. Although these changes were made outside of the property's period of significance, they do not heavily detract from the building's original industrial function or from the historic industrial association for which it is eligible for National Register listing. In addition, the building's interior spaces and remaining original fixtures continue to reflect their original functions.

Summary

Constructed in 1917 and 1921, the Spellman Granite Works employs a utilitarian, front-gabled, vernacular style and retains a moderate degree of overall integrity with no major changes to its location or setting, only minor changes to its general plan and design, and some alterations to its original exterior building materials. As a whole, this utilitarian building is clearly recognizable as an early-twentieth-century industrial facility.

Rehabilitation 2015

In 2015, the current owners rehabilitated the building for reuse as office space. Generally, exterior work included roof replacement, exterior painting, and window replacement of non-original windows. On the showroom wing, non-original mid-century gabled awnings were removed; recent windows were removed and replaced with windows to match the original configuration; and the south façade parapet wall was reconstructed based on historic documentation of the original appearance. On the workshop wing, missing 8-over-1 windows were replaced with new to match the historic configuration; recently installed overhead garage doors were removed and; the historic railcar bay was reopened at the south end and the large expanse was filled with glass windows and a glass door. At the interior, finishes such as carpet and drywall were installed to accommodate the new use as office space but the volumes of spaces were retained as were the extant machinery remnants.

End Section

United States Department of the Interior National Park Service

National Register of Historic Places Continuation Sheet

Section	8	Page	1
Section	U	1 agc	1

Spellman Granite Works Sauk City, Sauk County, Wisconsin

Introduction

Established in 1915 by brothers Bill, Harry and John Spellman, Spellman Granite Works was the leading industry of its kind in the Village of Sauk City and was well-known within the industry with a customer base throughout the Midwest. When the company formed in 1915 it was located on Water Street in the existing Kahn Foundry and Wagon building. In 1917, the Spellman brothers moved this building to its current location, where the business continued operation. With a showroom, workshop, and offices contained in its 615 Phillips Boulevard location, the company manufactured and installed cemetery monuments, markers, urns, and statuary out of this location between 1917 and 2005. In 2005 the company moved to an industrial park approximately a half-mile away and remains an active company in Sauk City. From its outset, the company supported the local community through its donations of cornerstones and monuments for a variety of public projects throughout the Sauk Prairie area.² Because Spellman Granite Works was a mainstay of Sauk City's industrial landscape throughout the early- to mid- twentieth century and is the most visible and best-preserved representative of the village's industrial heritage, the property is locally significant and eligible for listing in the National Register of Historic Places under *Criterion A: in the area of Industry*.

Period of Significance

The property's period of significance is 1917 (the year the earliest section of the building was brought to the current site) to 1965 (the fifty year cut-off). The company remained in continuous operation here through multiple phases of growth and expansion.

Granite Monument Production in Wisconsin

Various forms of granite were quarried in Wisconsin in the late nineteenth and early twentieth centuries; much of this ranged in color from red to gray, and in texture from fine to crystalline. The high quality of Wisconsin granite is reflected in its selection as the building material for Ulysses S. Grant's Tomb in New York City. The earliest granite quarries in the state were established in 1880 in Montello and Wausau; within the next eighteen years, seventeen new quarries opened across Wisconsin, primarily in the north-central part of the state. Of the large amount of granite quarried in the state in the industry's early years, only a relatively small amount was reserved for use in buildings or monuments as the bulk went to street construction projects. However, as the industry developed in the early twentieth century and granite curbs and macadamized roadways were replaced by concrete, the manufacture of monuments and tombstones was elevated to a far more important position in the industry. Although some quarries were fully equipped with their own polishers and pneumatic tools to finish the stone, few employed trained artists and craftsmen to create made-to-order monuments. ³

² "Granite for Monuments Comes From Many Parts of the World, Spellman Firm Famous for Quality of Products," *The Pioneer Press*, July 21, 1932.

³ Barbara Wyatt, ed., *Cultural Resource Management in Wisconsin* (Madison, WI: State Historical Society of Wisconsin, 1986), 2-3.

United States Department of the Interior

National Park Service

National Register of Historic Places Continuation Sheet

Section 8 Page 2

Spellman Granite Works Sauk City, Sauk County, Wisconsin

During the 1920s and 1930s, Wisconsin maintained an average of 20 quarries in production, but by the late 1940s and 1950s, the industry had begun to experience a steady decline in the number of quarries operating in the state.⁴

The Spellman Granite Company was an industry leader in Sauk City eventually growing from regional to statewide prominence in the manufacture of stone monuments. By 1945, the company was the state's second leading producer of granite memorials; by 1983 the Spellman Granite Company was one of three firms actively manufacturing granite monuments and memorials in Wisconsin.⁵ The other of Wisconsin's twentieth-century leaders in the manufacture of memorials was the Stotzer Granite and Marble Works in Portage and the Anderson Brothers and Johnson firm of Wausau. Established in the late 1890s, the Stotzer firm (later known as Stotzer Granite Company) became a major producer of Wisconsin granite memorials. Its Portage facility had manufacturing shops, offices, and salesrooms and was one of the state's largest plants by 1915. The Anderson Brothers and Johnson firm of Wausau also began in the 1890s and slowly eclipsed Stotzer to become the state's leading producer of granite memorials by 1945, with Spellman Granite Works a close second.⁶

Spellman Granite Works

William Mack Spellman was born on September 30, 1891 in Portage, Wisconsin. After attending school through the eighth grade, Spellman began an apprenticeship as a stone cutter at the Stotzer Granite Company which was quickly becoming one of Wisconsin's largest granite monument manufacturers. Spellman continued working at Stotzer for over ten years until he felt that he had sufficiently mastered the trade. In the spring of 1915, Spellman moved to Sauk City to begin his own monument firm with the help of his brother, John. To this end, the brothers purchased land at the western edge of the village at the corner of Dallas Street and Phillips Boulevard. By this time, the Kahn Foundry and Wagon Shop had ceased its operations so that its wagon shop was standing empty south of the corner of Tamarack (now Bates) and Water Streets. Finding that this building would

-

⁴ Barbara Wyatt, ed., *Cultural Resource Management in Wisconsin* (Madison, WI: State Historical Society of Wisconsin, 1986), 2-4.

⁵ Barbara Wyatt, ed., *Cultural Resource Management in Wisconsin* (Madison, WI: State Historical Society of Wisconsin, 1986), 2-4.

⁶ Barbara Wyatt, ed., *Cultural Resource Management in Wisconsin* (Madison, WI: State Historical Society of Wisconsin, 1986), 2-4.

[&]quot;Spellmans Expand Business," Sauk City Pionier Presse, March 22, 1923.

⁷ "Ex-Owner of Monument Co., William Spellman, Sauk City, Dies at 69; Rites Tuesday," *Madison Capital Times*, December 5, 1960.

Joyce McKay, An Intensive Historical Architectural and Historical Survey of the City of Portage, Columbia County, Wisconsin (Portage, WI: Portage Public Library, 1993), 141-142.

⁸ Sauk City 125th Jubilee Historical Album (Sauk City, WI: Sauk City Library, 1979), 93.

⁹ "Twenty Years Ago," Sauk County News, June 3, 1937.

United States Department of the Interior

National Park Service

National Register of Historic Places Continuation Sheet

Section 8 Page 3

Spellman Granite Works Sauk City, Sauk County, Wisconsin

meet the needs of their fledgling business, the Spellmans purchased the wagon shop and used rollers and a team of horses to move it down Water Street to their new property. Advertised as the Spellman Granite Works, the business quickly found its niche in the community producing "all kinds of cemetery work [and] artistic monuments." Aside from the time that both William and John served in the Army during World War I, the company expanded steadily from year to year. 11

By 1920, younger brother Harry had joined as a partner in the firm, and the National Retail Monument Dealers' Association was organized into districts with Spellman Granite Works being among the charter members of the southwestern district. That year, finding that the old wagon shop could no longer contain their growing business, the Spellmans constructed a large workshop addition to the rear of the building, doubling the property's floor space. This new construction also included running a side track of the adjacent Chicago, Milwaukee & St. Paul Railroad through the new workshop to increase the efficiency of granite deliveries. The workshop was constructed at a height that would allow an electric hoist inside the building to lift loads of granite on to and off of flat-bed railroad cars. In this way, two men could do in four hours what had previously taken two men and a truck three days to do when loads had to be trucked to and from the Sauk City railroad depot and transferred to and from railroad cars by hand. As part of this expansion, the company hired a professional sculptor, Philipp (Filippo) Balistreri, to design and create some of its more elaborate pieces.

In February of 1923, the Spellman brothers bought out the Inter City Granite and Marble Works which had been established in the village by former Spellman employee Louis Voss three years earlier. With this purchase, Spellman Granite Works had become equal in its material holdings to the largest monument production plant in the state, and the second largest in volume of business. At the time, the local newspaper speculated that had two of the Spellman brothers not been called away to serve in the Army for over a year during World War I, the business might have been larger still. In 1925, the company added surface cutting and sand blast equipment and, in 1929, a mechanized stone polisher. With the full mechanization of the production process, the crew of stonecutters who formerly did this work by hand was no longer needed. In 1932, Spellman Granite Works employed between 10 and 13 men as well as a female secretary/bookkeeper. By this time, Spellman Granite Works was one of the

¹⁰ "We have opened up a Granite Works...," Sauk City Pionier Presse, June 7, 1917.

¹¹ "Spellmans Expand Business," Sauk City Pionier Presse, March 22, 1923.

¹² "District Organizations in Wisconsin," Granite, Marble & Bronze 30, no.1 (1920): 41.

¹³ "Granite for Monuments Comes From Many Parts of the World, Spellman Firm Famous for Quality of Products," *The Pioneer Press*, July 21, 1932.

¹⁴ "Spellmans Buy Inter City Granite Works," Sauk City Pionier Presse, February 22, 1923.

¹⁵ "Spellmans Expand Business," Sauk City Pionier Presse, March 22, 1923.

¹⁶ "Spellmans Expand Business," Sauk City Pionier Presse, March 22, 1923.

¹⁷ "Granite for Monuments Comes From Many Parts of the World, Spellman Firm Famous for Quality of Products," *The Pioneer Press*, July 21, 1932.

United States Department of the Interior

National Park Service

National Register of Historic Places Continuation Sheet

Section 8 Page 4

Spellman Granite Works Sauk City, Sauk County, Wisconsin

chief industries of the village, said to contain one of the largest and most beautiful showrooms in the state, with an average stock of over one hundred finished monuments and markers, a large collection of rough material, and a workshop filled with modern electric machinery, the operation of which the brothers were happy to demonstrate for any interested visitors. ¹⁸

In addition to cemetery monuments and markers, Spellman Granite Works also produced made-to-order statues, vases, bird baths, bronze work, and marble pieces. By the early 1930s, the company had also become locally known for its creation of area veterans' and other memorials and for its donation of cemetery entry pillars and cornerstones for the construction of new schools, churches, and other area buildings.¹⁹ During this time, William Spellman was elected president of the Wisconsin Monument Dealers' Association.²⁰

With the exception of a 1937 break-in that resulted in the loss of over \$3,600 in valuables, Spellman Granite Works continued to operate successfully through the Great Depression years, so much so that in 1938, the company opened a branch showroom in Madison which was entirely stocked with materials produced in its Sauk City plant.²¹ By this time, Spellman Granite Works had customers not only in Wisconsin, but in South Dakota, Minnesota, Illinois, Iowa, Nebraska, and Pennsylvania as well.²² The continued success of the firm was also reflected in William Spellman's construction of a row of apartments along Sauk City's Water Street in 1940. That year, Harry Spellman left the company to work with a rival monument dealer in Madison. In 1941, the partnership of the remaining brothers was dissolved and William Spellman became the firm's sole owner.²³ In 1943, the Spellman Company purchased a small monument company in Richland Center which was opened as another branch office. Shortly after World War II, granite deliveries ceased to be made by train and the railroad side track was removed from the property.²⁴

¹⁸ "Spellmans Expand Business," Sauk City Pionier Presse, March 22, 1923.

[&]quot;Spellmans To Open Show Room In Madison," Sauk County News, February 10, 1938.

¹⁹ "Granite for Monuments Comes From Many Parts of the World, Spellman Firm Famous for Quality of Products," *The Pioneer Press*, July 21, 1932.

²⁰ "Ex-Owner of Monument Co., William Spellman, Sauk City, Dies at 69; Rites Tuesday," *Madison Capital Times*, December 5, 1960.

²¹ "\$3,600 In Bonds Is Stolen At Sauk City," La Crosse Tribune and Leader Press, March 5, 1937.

[&]quot;Spellmans To Open Show Room In Madison," Sauk County News, February 10, 1938.

[&]quot;Ex-Owner of Monument Co., William Spellman, Sauk City, Dies at 69; Rites Tuesday," *Madison Capital Times*, December 5, 1960.

²² "Spellmans To Open Show Room In Madison," Sauk County News, February 10, 1938.

²³ "Spellman Granite Works Dissolves Partnership," Sauk County News, April 3, 1941 and April 10, 1941.

²⁴ W.J. Coenen commentary. Sauk City, Prairie du Sac 1938, DVD, Produced by Jim Kirchstein (Mt. Horeb, WI: Saxon Technology, 2002).

United States Department of the InteriorNational Park Service

National Register of Historic Places Continuation Sheet

Section 8 Page 5

Spellman Granite Works Sauk City, Sauk County, Wisconsin

William Spellman retired from the business in 1954 and sold the company to W.J. "Shimmel" Coenen. The following year, the company's name was changed to Spellman Monument Company. Under Coenen's ownership, the company continued to expand as reflected in a series of alterations completed in 1963; these included the replacement of the showroom's board floor with concrete, the addition of drywall to the showroom walls and ceilings (in place of earlier wallboard paneling), the addition of a separate design room to the western end of the workshop, and the relocation of the two main offices from the southern to the northern end of the showroom.²⁵

From that time through the present, the Spellman Monument Company continued to expand its operations. In the early 1970s, the parapet was removed from the south elevation and the existing gabled awning roofs were added to the west and south elevations. In 1975, a third branch office was opened in Reedsburg, and the company was incorporated in 1978. By 1980, the firm had become the largest of its kind in southern Wisconsin.²⁶ In 2005, the company relocated from Phillips Boulevard to the industrial park on Community Drive. The property was sold to Ruth Schreiner who opened a flower shop in the showroom space and rented the workshop area to an automotive detailer and landscaping business. At about this time, the fiber-cement board siding was added over the workshop's original clapboards and EIFS siding was added over the original concrete-clad walls of the showroom. In addition, the two northernmost windows on the east and west sides of the showroom were replaced with single-pane casements and four of the double-hung windows were removed from both side elevations. A metal-clad garage bay was constructed off of the rear elevation (a smaller bay stood in this location since at least 1930, but this appears to have been demolished sometime previously). In 2010, damaged wood windows were replaced with vinyl windows that match the originals in size and appearance (8-over-1), though not in material. In 2014, the property was sold to current owners, Rod Schwegel and Lori Recker, who plan to restore the building to its c.1921 appearance.

Comparative Analysis

Since its establishment as Wisconsin's first incorporated village in 1854, Sauk City has been home to a number of successful industrial enterprises. Prior to 1890, nearly all of these were small-scale family shops located along Water Street (the village's main business district), and included a blacksmith shop/foundry, harness shop, wagon shop, and a small brewery. A notable exception was the Dresen Brothers Lumber Company which was established in 1864 and handled nearly all major building projects in the village from that time through the early twentieth century.²⁷ With this exception, the

²⁵ Sauk City 125th Jubilee Historical Album (Sauk City, WI: Sauk City Library, 1979), 93-94. Jeanne Miller (owner, Spellman Monument Company, Inc.), telephone interview, August 1, 2014.

²⁶ Sauk City 125th Jubilee Historical Album (Sauk City, WI: Sauk City Library, 1979), 94.

²⁷ Myrtle Wilhelm Cushing and Michael J. Goc, *Lives Lived Here: A Walk Through the History of Sauk City* (Friendship, WI: New Past Press, Inc., 1992), 227.

National Park Service

National Register of Historic Places Continuation Sheet

Section 8 Page 6

Spellman Granite Works Sauk City, Sauk County, Wisconsin

majority of industrial operations in Sauk City were established in the late nineteenth and early twentieth centuries. Between 1887 and 1925, seven industrial operations were founded in Sauk City. In addition to the Spellman Granite Company, these included the Sauk City Canning Company, Wisconsin Creamery Company, McFarlane Tractor Company, Riverside (later, Celo) Bottling Works, Grass-Premier Truck Company, and Sauk City Brewery. Together, these businesses offered industrial jobs to area residents in what had previously been a purely agricultural community.²⁸

Of the industries referenced above, the most notable in terms of scale of operations and longevity included the Spellman Granite Company, joined by the Sauk City Canning Company, the Wisconsin Creamery Company, the McFarlane Tractor Company, and the Dresen Brothers Lumber Company. Notable smaller and/or shorter-lived industries included Lachmund Lumber Company, Riverside/Celo Bottling Works, Grass-Premier Truck Company, and Sauk City Brewery. Of these companies, only the McFarlane Tractor Company and Spellman Granite Works remain active in Sauk City today, though neither industry is located in its original facility. Each of Sauk City's historic industries occupied one or more buildings within the village of Sauk City.

Of these historic industrial buildings, only the Riverside/Celo Bottling Works, part of the Sauk City Canning Company, and the Spellman Granite Works are extant today. The location, historic period of operation, and current conditions of each building are as follows:

Company	Address	Years in historic building(s)	Style/ material	Condition/ integrity
Spellman Granite Works	615 Phillips Blvd.	1915-2005	Front Gabled/ EIFS, fiber- cement board	Good/moderate
Sauk City Canning Co.	401 John Q. Adams St.	1921-1979	Front Gabled/ vinyl	Good/low
Riverside/Celo Bottling Works	708 Water St.	1924-2007	Commercial Vernacular/ concrete	Fair/moderate

Within this architectural context, the Spellman Granite Works stands out as being the best-preserved historic industrial building in the village today.

²⁸ Myrtle Wilhelm Cushing and Michael J. Goc, *Lives Lived Here: A Walk Through the History of Sauk City* (Friendship, WI: New Past Press, Inc., 1992), 241.

United States Department of the Interior

National Park Service

National Register of Historic Places Continuation Sheet

Section	8	Page	7
Section	o	1 age	/

Spellman Granite Works Sauk City, Sauk County, Wisconsin

Integrity

While changes to the west and south facades are outside of the period of significance, they were made by the Spellman Granite Company during its tenure in this building. Despite alterations to the building's exterior materials, the building is identifiable as the historic home of Spellman Granite Works and its original industrial nature remains clear (the workshop retains its original open space, dirt floor, board walls, exposed rafters and support beams, and flywheel hardware, while the showroom retains its open space, decorative wood arch, tie-rods, and pendant lights).

Conclusion

Beginning in 1915, and at the subject site from 1917, Spellman Granite Works was historically one of Sauk City's leading industries and went on to be its longest-lived. During the first half of the twentieth century, the company's headquarters on Phillips Boulevard marked the entrance to the village from the west and, as such, became a source of pride to the community with what locals described as its "lovely lawn with flowers and shrubs and a vine covered building set back from the highway." Because Spellman Granite Works was one of the foundations of Sauk City's industrial landscape and is today the most visible and most intact remnant of this industrial heritage, the property is eligible for listing in the National Register of Historic Places under *Criterion A:in the area of Industry*.

²⁹ "Granite for Monuments Comes From Many Parts of the World, Spellman Firm Famous for Quality of Products," *The Pioneer Press*, July 21, 1932.

National Park Service

National Register of Historic Places Continuation Sheet

Section 9 Page 1

Spellman Granit Works Sauk City, Sauk County, Wisconsin

Bibliography

- "\$3,600 In Bonds Is Stolen At Sauk City." La Crosse Tribune and Leader Press. March 5, 1937.
- Buildings: Phillips Boulevard. Collection at Sauk City Public Library, Sauk City, WI. Accessed August 5, 2014.
- Coenen, W.J. commentary. Sauk City, Prairie du Sac 1938. DVD. Produced by Jim Kirchstein. Mt. Horeb, WI: Saxon Technology, 2002.
- Cushing, Myrtle Wilhelm and Michael J. Goc. *Lives Lived Here: A Walk Through the History of Sauk City*. Friendship, WI: New Past Press, Inc., 1992.
- "District Organizations in Wisconsin." Granite, Marble & Bronze 30, no. 1 (1920): 41.
- "Ex-Owner of Monument Co., William Spellman, Sauk City, Dies at 69; Rites Tuesday." *Madison Capital Times*. December 5, 1960
- "Granite for Monuments Comes From Many Parts of the World, Spellman Firm Famous for Quality of Products." *The Pioneer Press.* July 21, 1932.
- The Heritage of Sauk City. Sauk City, WI: Pioneer Press, 1931.
- Miller, Jeanne (owner, Spellman Monument Company, Inc.). Telephone interview. August 1, 2014.
- A Pictorial History of the Sauk City Prairie du Sac Area. Prairie du Sac, WI: Sauk Prairie Historical Society, 1976.
- Sanborn Map Company. Village of Sauk City, WI: 1900-1944. Wisconsin Historical Society Maps and Atlases Collection, Madison, WI.
- Sauk City 125th Jubilee Historical Album. Sauk City, WI: Sauk City Library, 1979.
- "Spellman Granite Works Dissolves Partnership." *Sauk County News*. April 3, 1941 and April 10, 1941.
- "Spellmans Buy Inter City Granite Works." Sauk City Pionier Presse. February 22, 1923.

United States Department of the Interior

National Park Service

National Register of Historic Places Continuation Sheet

Section 9 Page 2

Spellman Granit Works Sauk City, Sauk County, Wisconsin

Stone: Devoted to the Quarrying and Cutting of Stone for Architectural Uses. Vol. 38. New York: Stone Publishing Company, 1917.

Stone Cutters' Journal: 1922-1924. Vol. 37-39. Journeymen Stone Cutters Association of North America, 1922.

"Twenty Years Ago." Sauk County News. June 3, 1937.

"We have opened up a Granite Works...." Sauk City Pionier Presse. June 7, 1917.

Wyatt, Barbara, ed. *Cultural Resource Management in Wisconsin*. Madison, WI: State Historical Society of Wisconsin, 1986.

[&]quot;Spellmans Expand Business." Sauk City Pionier Presse. March 22, 1923.

[&]quot;Spellmans To Open Show Room In Madison." Sauk County News. February 10, 1938.

United States Department of the Interior

National Park Service

National Register of Historic Places Continuation Sheet

Section	10	Page	1

Spellman Granite Works Sauk City, Sauk County, Wisconsin

Verbal Boundary Description

The historic boundary of the Spellman Granite Works is a four-sided polygon encompassing the property's only contributing resource. Beginning at the point where the Phillips Boulevard sidewalk meets the Dallas Street curb, the boundary runs north along the edge of the curb for 353 feet. From there, the boundary turns east to run for 133 feet along the southern edge of the Jackson Street sidewalk. At that point, the boundary continues south for 173 feet along the property's eastern property line. From there, the boundary follows the property line as it continues southwest for 217 feet to the point of beginning. The historic boundary coincides with the property's existing tax parcel.

Boundary Justification

The historic boundary of the nominated area is visually defined by the edge of the curb along Dallas Street and by the southern (inside) edge of the sidewalk along Jackson Street. The eastern and southern boundary lines are not visually defined by any existing physical features, but by the existing property tax parcel lines. As a whole, the historic boundary coincides with the property's existing tax parcel.

United States Department of the Interior

National Park Service

National Register of Historic Places Continuation Sheet

Spellman Granite Works

Sauk City, Sauk County, Wisconsin

Section **photos** Page 1

Name of Property: Spellman Granite Works
City or Vicinity: Village of Sauk City
Country

County: Sauk County

State: WI

Name of Photographer: Gail R. Klein

Date of Photographs:Location of Original Digital Files:
July 26, 2014 and August 5, 2014
Wisconsin Historical Society

Photo 1 of 12

West and north facades, camera facing southeast

Photo 2 of 12

North facade, camera facing south

Photo 3 of 12

East and north facades, camera facing southwest

Photo 4 of 12

East facade, camera facing west

Photo 5 of 12

South and east facade, camera facing northwest

Photo 6 of 12

South and west facade, camera facing northeast

Photo 7 of 12

Showroom, camera facing north

Photo 8 of 12

Showroom, camera facing south

Photo 9 of 12

Workshop, camera facing northeast

Photo 10 of 12

Workshop, flywheel detail

United States Department of the Interior

National Park Service

National Register of Historic Places Continuation Sheet

Section **photos** Page 2

Spellman Granite Works Sauk City, Sauk County, Wisconsin

Photo 11 of 12 Office A, camera facing southeast

Photo 12 of 12 Office E, camera facing northwest

United States Department of the Interior

National Park Service

National Register of Historic Places Continuation Sheet

Section **figures** Page 1

Spellman Granite Works Sauk City, Sauk County, WI

Figure Index

Figure 1: Sketch map of Spellman Granite Works nominated area, July 2014.

Figure 2: Spellman Granite Works as shown on Sanborn Fire Insurance Map, January 1930.

Figure 3: Spellman Granite Works, postcard, c.1940.

Figure 4: Spellman Granite Works, c.1926. Photographer unknown.

Figure 5: Spellman Granite Works showroom, c.1932. Photographer unknown.

Figure 6: Floor plan, July 2014.

Figure 7: Rehabilitated south and west facades, 2015.

Figure 8: Rehabilitated south facades of showroom and workshop, 2015.

Figure 9: Detail of reopened historic railcar bay, 2015.

Figure 10: Rehabilitated showroom, 2015.

Figure 11: Extant granite works equipment, 2015.

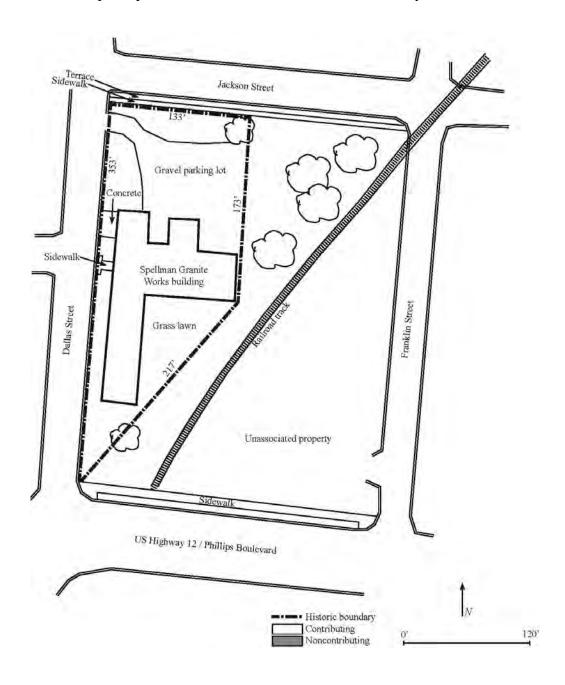
Figure 12: Rehabilitated workshop, 2015.

National Park Service

National Register of Historic Places Continuation Sheet

Section <u>figures</u> Page 2

Figure 1 Sketch map of Spellman Granite Works nominated area, July 2014.

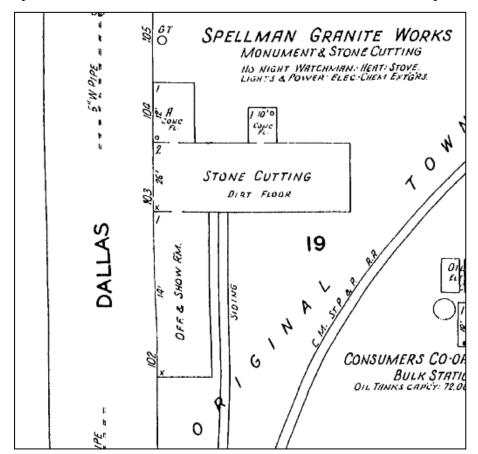


National Park Service

National Register of Historic Places Continuation Sheet

Section **figures** Page 3

Figure 2
Spellman Granite Works as shown on Sanborn Fire Insurance Map, January 1930.




United States Department of the Interior

National Park Service

National Register of Historic Places Continuation Sheet

Section <u>figures</u> Page <u>4</u>

Figure 3 Spellman Granite Works postcard, c.1940.



United States Department of the Interior

National Park Service

National Register of Historic Places Continuation Sheet

Section **figures** Page 5

Figure 4 Spellman Granite Works, c.1926. Photographer unknown.



United States Department of the Interior

National Park Service

National Register of Historic Places Continuation Sheet

Section <u>figures</u> Page <u>6</u>

Figure 5 Spellman Granite Works, showroom, c.1932. Photographer unknown.



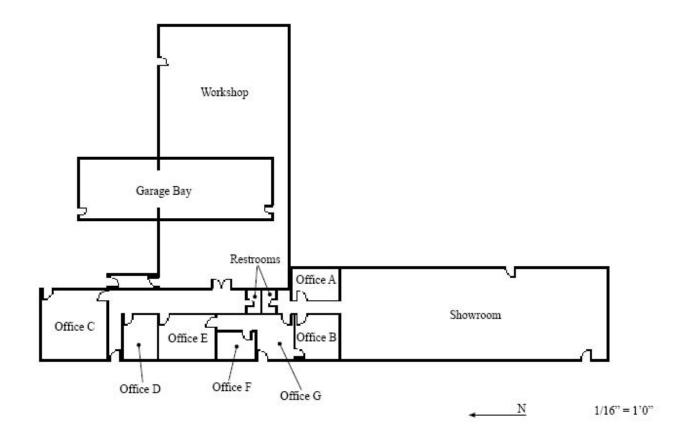
United States Department of the Interior

National Park Service

National Register of Historic Places Continuation Sheet

Section <u>figures</u> Page <u>7</u>

Figure 6 Floor plan, July 2014.



United States Department of the Interior

National Park Service

National Register of Historic Places Continuation Sheet

Section <u>figures</u> Page <u>8</u>

Figure 7 Rehabilitated south and west facades, 2015.



United States Department of the Interior

National Park Service

National Register of Historic Places Continuation Sheet

Section <u>figures</u> Page <u>9</u>

Figure 8 Rehabilitated south facades of showroom and workshop, 2015.



United States Department of the Interior

National Park Service

National Register of Historic Places Continuation Sheet

Section <u>figures</u> Page <u>10</u>

Figure 9 Detail of reopened historic railcar bay, 2015.



United States Department of the Interior

National Park Service

National Register of Historic Places Continuation Sheet

Section <u>figures</u> Page <u>11</u>

Figure 10 Rehabilitated showroom, 2015.



United States Department of the Interior

National Park Service

National Register of Historic Places Continuation Sheet

Section <u>figures</u> Page <u>12</u>

Figure 11 Extant granite works equipment, 2015.




United States Department of the Interior

National Park Service

National Register of Historic Places Continuation Sheet

Section **figures** Page 13

Figure 12 Rehabilitated workshop, 2015.



























UNITED STATES DEPARTMENT OF THE INTERIOR NATIONAL PARK SERVICE

NATIONAL REGISTER OF HISTORIC PLACES EVALUATION/RETURN SHEET

REQUESTED ACTION: NOMINAT	TION			
PROPERTY Spellman Granit	te Works			
MULTIPLE NAME:				
STATE & COUNTY: WISCONSIN	N, Sauk			
DATE RECEIVED: 5/29/ DATE OF 16TH DAY: 7/16/ DATE OF WEEKLY LIST:	/15 /15	DATE OF	PENDING LIST: 45TH DAY:	7/01/15 7/14/15
REFERENCE NUMBER: 1500042	26			
REASONS FOR REVIEW:				
APPEAL: N DATA PROBLEM: OTHER: N PDIL: REQUEST: Y SAMPLE:	Y PERIO	D: N	PROGRAM UNAPPR	
COMMENT WAIVER: N				
ACCEPTRETURN	REJEC	Т	DATE	
ABSTRACT/SUMMARY COMMENTS:	:			

The Spellman Granite Works is listed in the National Register under Criterion A for its significance industry at the local level. Its period of significance is 1917 to 1965, reflecting the beginning of the industry and its on-going significance. In 2005 it relocated to another site in Sauk City. The granite works was a mainstay of Sauk City's industrial landscape throughout the early- to mid-twentieth century and is an excellent representation of the city's industrial heritage.

REVIEWER 1912 A DISCIPLINE 1818 DATE 7-14-15

DOCUMENTATION see attached comments Y/N see attached SLR Y/N

If a nomination is returned to the nominating authority, the nomination is no longer under consideration by the NPS.



RECEIVED 2280

MAY 2 9 2015

Nat. Register of Historic Places National Park Service

10:	National Register of Historic Places
FROM:	Peggy Veregin
THO!!!	reggi veregii
SUBJECT:	National Register Nomination
	g materials are submitted on this <u>26th</u> day of <u>May 2015</u> , nation of the <u>Spellman Granite Works</u> to the National Register of Historic
1	Original National Register of Historic Places Nomination Form
1	_ CD with NRHP Nomination Form Word Document
	_ Multiple Property Nomination form
12	_ Photograph(s)
1	_ CD with electronic images
1	_ USGS map(s)
12	_ Sketch map(s)/figure(s)/exhibit(s)
	_ Piece(s) of correspondence
	_Other
COMMENT	S:
	_ Please insure that this nomination is reviewed
	_ This property has been certified under 36 CFR 67
	The enclosed owner objection(s) do do not constitute a majority of property owners. Other: